

How Much is it Worth? Estimating Recreational Values for Stockton Beach

Rhys Thomson, Leo Drynan, Julia Sa, Evan Watterson, Heiko Loehr, Philippa Hill

1

Overview

- Economic assessment supports CMPs
 - Many studies adopt values from literature for beach values
 - Locally derived values provide greater certainty and robustness to assessment
- Stockton CMP
 - Developed efficient method for deriving local beach use values
 - Other potential uses of the data beyond economics



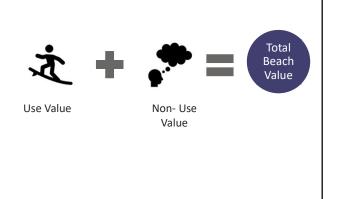


2



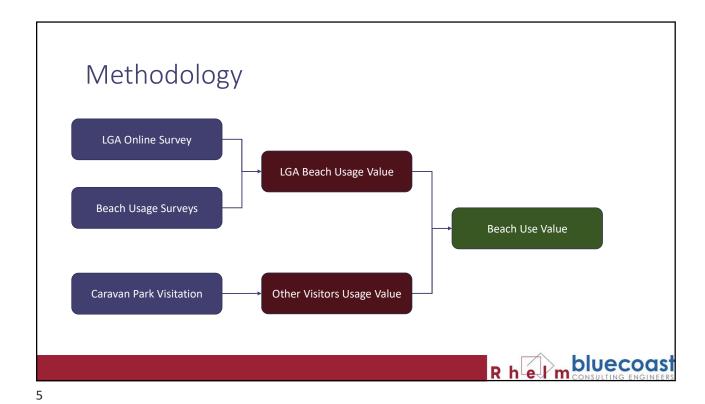
Valuation Methods

- Beach value can be estimated through a range of methods
- Travel Cost Method provides an estimate of the "Use" Value of the beach
 - Based on cost to travel to the beach
 - Generally conservative estimate



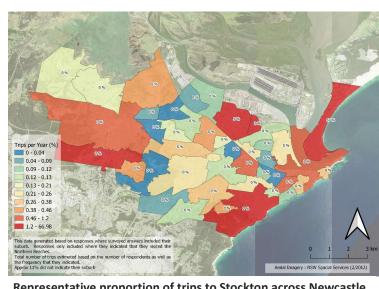


4



Beach Visitation Surveys

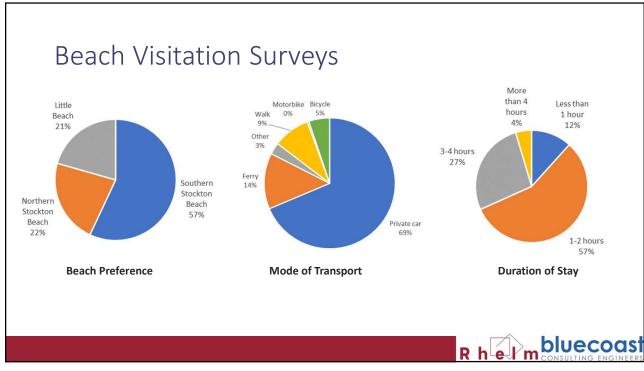
- City of Newcastle online surveys for entire LGA on beach usage
 - Just over 870 responses across LGA
 - Useful information on frequency of visits, preferences for beaches, expenditure etc
- Note
 - Does not provide information on total visitor numbers
 - Only covers LGA residents



Representative proportion of trips to Stockton across Newcastle LGA

R he mbluecoast

6



7

LGA Beach Usage Value – Per Visit

- Local LGA users based value
- Value of time at the beach
 - Some studies include this in the value
 - · Adopted approach was to exclude it

Item	Southern Stockton Beach	Northern Stockton Beach	Little Beach
Average per trip per person - excluding value of time at the beach	\$8.74	\$9.23	\$9.17



8

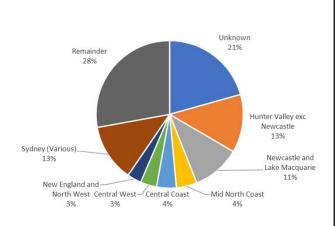
Holiday Park Visitation

- One caravan park on South Stockton Beach
- Data on the caravan park bookings
 - · Number of visitors, length of stay and origin
 - 2018, 2019 and 2020
 - 2020 was excluded due to COVID
- Around 25,900 visitors per year
- Note
 - Cannot assume that their entire trip to Stockton is to visit the beach
 - Cannot assume they visit the beach every day



Holiday Park Visitation

- Value per visit to the beach combination of:
 - Cost of travel to Stockton
 - Cost of accommodation
 - Typical expenditure
 - Proportion of the trip associated with visiting the beach
- Weighted average value per person per beach visit - \$26.08





10

Beach Use Survey

- Beach visitation survey only provides information on beach preference and locality
 - Need to understand total visits to the beach by all users (not just those in the survey)
- On-the-ground beach surveys (walk overs) over 12 hours per day
 - 6 days between January and March 2021
 - Range of weather
 - Good information on types of activities

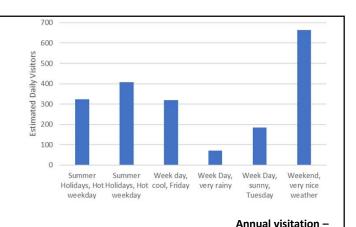




11

Beach Use Survey

- Around 103,000 trips per year estimated at Stockton
- Previous 2013/14 study estimated 100,200 (106,000 with change in population) for Stockton Beach



Beach	Annual visitation	excluding Holiday Park
South Stockton	82,001	61,439
North Stockton	21,384	13,152
Total Annual Visits –	102 204	
Stockton Beach	103,384	
Little Beach	31,389	24,929

R hel mbluecoas

12

Beach Use Value Estimate

- Estimates between \$14 to \$18 per person per trip
- Value per m² of \$8 to \$73

	Total Stockton Beach	Southern Stockton Beach	Northern Stockton Beach	Little Beach
Total Use Value (LGA	\$1,591,905	\$1,204,710	\$387,195	\$437,305
users + caravan park)				
Total Visitors	103,385	82,001	21,384	31,389
Value per person per	\$15.40	\$14.69	\$18.11	\$13.93
visit				
Area of the Beach	86,140	38,465	47,675	6,015
Value per m ²	\$18.48	\$31.32	\$8.12	\$72.70





13

Comparison with Literature

- Current study estimates between \$14 to \$18 per person per trip
- If you include value of time at beach, \$30 to \$35 per person per trip

Source	Use Value	Comment
Raybould & Anning (2013). Beach and Surf	\$10.42	Per person per trip
Tourism and recreation in Australia		
Pascoe et al (2017) – Central and North Coast of	\$11.70	Per person per trip, exclusive of time value at the beach
NSW		
Deloitte (2016) – Sydney Beaches	\$40.12	Per person per trip, inclusive of time value at the beach.
Deloitte (2016) – Central and North Coast	\$31.97	Adjusted based on Pascoe (2017) estimate for Sydney vs
Estimate		North Coast, inclusive of time value at beach.
Sydney Coastal Councils (2012)	\$16.13	Per person per trip, exclusive of time value at the beach



14

Conclusions

- Combined use of LGA wide online survey, together with on-the-ground beach use survey
 - Relatively efficient way to estimate beach use value
 - Provides more robust estimate than literature alone
 - Could be expanded to other Newcastle Beaches
 - Potential other uses for the data beyond economics
- Potential improvements in approach
 - Use of beach cameras/ AI technology
 - Although potential double counting
 - Non-use value potential to capture some data through online survey





15

Questions







16